# Prevention of perennial allergic rhinitis in the conception of coordinated healthcare in Poland

Edyta Krzych-Fałta<sup>1</sup>, Mira Lisiecka-Biełanowicz<sup>2</sup>, Konrad Furmańczyk<sup>2,3</sup>, Diana Dziewa-Dawidczyk<sup>3</sup>, Joanna Stróżek<sup>2</sup>, Oksana Wojas<sup>2</sup>, Filip Raciborski<sup>2</sup>, Aneta Tomaszewska<sup>2</sup>, Bolesław Samoliński<sup>2</sup>

**Submitted:** 4 March 2019; **Accepted:** 21 June 2019 **Online publication:** 23 March 2021

Arch Med Sci 2022; 18 (6): 1475–1487 DOI: https://doi.org/10.5114/aoms/110155 Copyright © 2021 Termedia & Banach

#### Abstract

**Introduction:** The primary prevention is intended to prevent the development of diseases, secondary prevention aims to limit disease progression, and tertiary prevention involves reducing disease-associated symptoms. The purpose of this study was to assess the use of selected forms of secondary prevention by patients diagnosed with perennial allergic rhinitis. Moreover, this paper presents the ways in which the adopted organizational solutions could be utilized as part of coordinated healthcare to benefit patients with perennial allergies.

**Material and methods:** The study population comprised 18,617 respondents, 4783 of whom (including patients allergic to *Dermatophagoides pteronyssinus* and *Dermatophagoides farinae*) were qualified to undergo a medical examination. The study used ECRHS and ISAAC questionnaires adapted for Europe. **Results:** Nearly 20% of patients diagnosed with chronic allergic rhinitis used preventive measures against house dust mites; this is in contrast with 13% in the control group (p = 1.358e-07). The secondary preventive measures most commonly used in the study group were, in descending order of frequency, mattress protectors and anti-dust-mite spray. Undertaking preventive measures was most common among study participants with higher education and residents of large cities.

**Conclusions:** The proportion of patients diagnosed with a dust-mite allergy, who undertook preventive measures against perennial allergic rhinitis, was relatively low. Building, maintaining, and continual strengthening the doctors' relationship with chronic allergy patients may shift the nature of healthcare services more towards preventive measures, for the implementation of which the patient will be co-responsible under the coordinated healthcare system.

Key words: prevention, allergic rhinitis, coordinated healthcare.

## Introduction

From the environmental-medicine and public-health perspective, allergies constitute a significant problem [1–8]. The highly prevalent allergic rhinitis (AR), defined as "a clinically overt nasal disorder, which develops as a response to allergen exposure and takes the form of IgE-mediated

## Corresponding author:

Konrad Furmańczyk PhD
Unit of Environmental
Hazard Prevention,
Allergology and Immunology
Faculty of Public Health
and Environmental Health
Medical University
of Warsaw
Institute of Information
Technology
Warsaw University
of Life Sciences
Warsaw, Poland
E-mail: konfur@wp.pl

<sup>&</sup>lt;sup>1</sup>Department of Basic Nursing, Faculty of Health Sciences Medical University of Warsaw, Warsaw, Poland

<sup>&</sup>lt;sup>2</sup>Unit of Environmental Hazard Prevention, Allergology and Immunology, Faculty of Public Health and Environmental Health, Warsaw, Poland <sup>3</sup>Institute of Information Technology, Warsaw University of Life Sciences, Warsaw, Poland

inflammation of the nasal mucosa" [9], results in a lower quality of life, contributes to sleep disturbances, and lowers productivity at work and at school. The conditions that commonly accompany AR (such as conjunctivitis, otitis, sinusitis, or bronchial asthma) generate additional healthcare costs (including direct, indirect, and non-measurable costs) [1, 10]. The data above indicate a definite need to implement systemic solutions, such as an integrated healthcare system, in order to improve the quality of care at all levels of interaction with allergic patients. Coordinated healthcare should put a particular emphasis on preventive rather than corrective measures as the strategy of care designated for patients with lifestyle diseases.

The purpose of our study was to assess the proportion of patients diagnosed with perennial allergic rhinitis (PAR) who could benefit from the solutions adopted in the chain of services offered by coordinated healthcare.

According to the definition of the European Office for Integrated Health Care, which is part of the World Health Organization (WHO), coordinated care "is the concept of services related

to the diagnosis, treatment, care, rehabilitation, and promotion of health in the field of financial resources, implementation and organization of health services and management". For the Polish Association of Managed Care, Coordinated Health Protection (CHP) means organized activities of system participants aimed at achieving high cost effectiveness of services, quality of medical care, and continuity of patient service [11]. The recently implemented concept of a hospital network is intended to help ensure the provision of healthcare services and improve the quality, safety, and accessibility of highly specialized healthcare. This is being implemented by adopting and meeting transparent criteria (including establishing the cost of, and pricing, health services as well as setting the guidelines for cost accounting by the Agency for Health Technology Assessment and Tariffs (AOTMiT) based on healthcare-need maps).

## Material and methods

- This study was conducted in 2 stages:
- stage I questionnaire-based survey (18,617 respondents) conducted via Computer-Assist-

**Table I.** Study group characteristics. **A** – Respondents included in the first and second stage of the question-naire-based study. **B** – Respondents with physician-diagnosed allergic rhinitis (stage II of the study)

### Α

Questionnaire-		S	ex		Pla	ce of	residen	ce			Ag	ge		
based study	Fem	ale	Ma	le	Urban	area	Rural	area	6–7 y	ears	13-14	years	20–44	years
(stage I) N = 18,617	n	%	n	%	n	%	n	%	n	%	n	%	n	%
	10,011	54	8606	46	16,562	89	2055	11	4510	24	4721	25	9386	51
Questionnaire-		S	ex		Pla	ce of	residen	ce			Ag	ge		
based study	Fem	ale	Ma	le	Urban	area	Rural	area	6–7 y	ears	13-14	years	20–44	years
(stage II) N = 4783	n	%	n	%	n	%	n	%	n	%	n	%	n	%
	2608	55	2175	45	4238	89	545	11	1329	28	1321	28	2133	44

## В

Respondents		S	ex		Pla	ace of 1	residen	ce			Ag	ge		
with allergic rhinitis	Fem	ale	Ma	le	Urban	area	Rural	area	6–7 y	ears	13–14	years	20–44	years
N = 4192	n	%	n	%	n	%	n	%	n	%	n	%	n	%
(23%)	2124	51	2068	49	3864	92	328	8	1065	25	1160	28	1967	47
Respondents		S	ex		Pla	ace of 1	residen	ce			Ag	ge		
with seasonal allergic rhinitis	Fem	ale	Ma	le	Urban	area	Rural	area	6–7 y	ears	13-14	years	20–44	years
N = 660 (14%)	n	%	n	%	n	%	n	%	n	%	n	%	n	%
	361	55	299	45	576	87	84	13	151	23	189	29	320	48
Respondents with perennial allergic rhinitis N = 725 (15%)	341	47	384	53	654	90	71	10	173	24	220	30	332	46
Control group		S	ex		Pla	ace of 1	residen	ce			Ag	ge		
N = 2403 (50%)	Fem	ale	Ma	le	Urban	area	Rural	area	6–7 y	ears	13–14	years	20–44	years
(30%)	n	%	n	%	n	%	n	%	n	%	n	%	n	%
	1324	55	1079	45	2107	88	296	12	699	29	652	27	1052	44

- ed Personal Interviewing (CAPI) with the use of a personal digital assistant (PDA);
- stage II complementary examination (4783 patients) of a subgroup of stage I respondents who underwent a medical examination (Table I). This subgroup was selected randomly, based on their Polish citizen identification numbers (PESEL numbers) being drawn randomly by the Ministry of Interior and Administration. The study was part of research project No. 6 PO5 2005 C/06572 "Implementation of the system for the prevention and early detection of allergies in Poland" (Epidemiology of Allergic Diseases in Poland, ECAP) commissioned by the Minister of Health, and was a continuation of the international studies European Community Respiratory Health Survey II (ECRHS II) [12] and International Study of Asthma and Allergies in Childhood (ISAAC) [13] adapted for Central and Eastern Europe. The cross-sectional study was conducted in a population of Polish respondents, who were residents of one of eight metropolitan areas (Gdansk, Wroclaw, Poznan, Katowice, Krakow, Lublin, Bialystok, Warszawa) or a rural area (Zamosc and Krasnystaw counties).

For analysis, study results were stratified by respondent age (6-7 years, 13-14 years, adults) and clinical diagnosis (AR, seasonal AR (SAR), and PAR). According to the diagnostic criteria for AR included in Allergic Rhinitis and its Impact on Asthma (ARIA) guidelines [1, 10], nearly 23% of all respondents had AR. Out of all those diagnosed with AR, 14% had SAR and 15% had PAR. The study population comprised mostly females and metropolitan-area residents. Among the all-year allergens assessed in skin-prick tests, the one predominantly responsible for patients' symptoms was Dermatophagoides pteronyssinus especially in comparison with Dermatophagoides farinae (Figure 1). Interestingly, positive skin-prick test results were most commonly due to house dust mites rather than grass or tree pollens. As dictated by the stages of the study, data analyses were done separately for certain items from the questionnaires: the responses given at the first and second stages of the study that had been verified by medical history and examination, including skin-prick testing (Allergopharma) (birch; grasses/cereals; wormwood; Dermatophagoides pteronyssinus and Dermatophagoides farinae; moulds (group I): Botrytis cinerea, Cladosporium herbarum, Alternaria tenuis, Curvularia lunata, Fusarium moniliforme, Helminthosporium; and moulds (group II): Aspergillus fumigatus, Mucor mucedo, Penicillium notatum, Pullularia pullulans, Rhizopus nigricans, Serpula lacrymans; dog; cat; hazel; alder; rye; ribleaf; Cladosporium herbarum; Alternaria tenuis) with negative and positive (histamine) controls; spirometry, and peak nasal inspiratory flow (PNIF) test.

This study had been approved by the Ethics Committee/Institutional Review Board at the Medical University of Warsaw (KB/206/2005) and the Inspector General for the Protection of Personal Data. Statistical analysis was performed with the use of the prop.test function (i.e. a test for equality of proportions) and contingency tables. The odds ratios (OR) for the use of various prevention measures in individual groups of patients were calculated based on a logistic regression model.

The basic catalysts as the mechanisms of change required for the introduction of coordinated health protection are as follows:

- 1. Ensuring external conditions political will and appropriate political and executive decisions at the level of the Ministry of Health (MH), and further contracting them by the National Health Fund (NHF).
- Money grants from the European Union (EU) and loans from the World Bank (WB) and others
- 3. Support and knowledge which is created/ shaped by giving appropriate program directions to the Ministry of Health (MH), voivod-

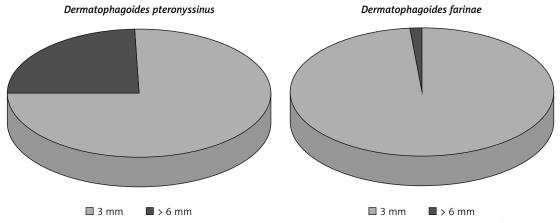


Figure 1. Proportion of positive responses to house dust mites in skin-prick tests in the study population (stage II of the study). Source: own

ships, powiats, and relevant technical guidelines for restructuring and other projects - support from scientists, the World Bank, and others. Coordinated patient care as a disease management has become one of the main topics of discussion in the Polish health care system. The experience drawn from international practices helped to create, for example, a basis for the process of coordinated care in oncology in Poland [14]. The pilot Primary Health Care PLUS model has been tested in Poland since July 2018 and is in line with the "Strategy for the development of primary health care applicable in the field of primary health care" developed by the Ministry of Health. The scope of the Primary Health Care (PHC) includes: first-line care and triage; diagnostic services; therapeutic services together with health check; preventive services and health promotion; and mother and child and reproductive health. There is also a trend of expanding the scope of tasks in primary care, with greater involvement in screening, prevention, and health promotion [15].

There is also extensive research showing the various elements and definitions of coordinated care and revealing different perspectives that affect the design and shape of this process. Coordinated care is not a result but an important factor in improving the quality of health care [16]. Therefore, coordinated care is also an important factor in improving the quality and efficiency of healthcare, for the chronically allergologically ill patient in Poland. We could reach this through organizational restructuring and the implementation of a new model of paying service providers. The activities undertaken are to ensure good management of diagnostics, therapy, and rehabilitation, and to orientate them to the needs of the patient.

Coordinated healthcare in Poland should result in the following [17]:

- Increased patient satisfaction;
- Better quality of care;
- Implementation of care with patient-centred care;
- Increased effectiveness of preventive health care: primary (first phase), secondary (2<sup>nd</sup> phase), and 3<sup>rd</sup> phase;
- Optimization of the diagnostic and therapeutic process, which is expressed in the application of accurate measures aimed at achieving results in the diagnosis and treatment of diseases;
- Cooperation of health care personnel during the provision of services;
- Improvement of cost effectiveness in the field of diagnostics and treatment.

This means that designing and implementing a coordinated health protection mechanism

should include the following stages of implementation: 1) planning, 2) implementation, 3) financing, 4) monitoring, and 5) Evaluation [18].

Stage 1. planning:

- goals should be defined at the stage of coordinated healthcare planning. identify and acquire qualified and committed specialists adequately representing individual medical professions in organizations that have been invited to cooperate; establish transparent organizational structures:
- identify and attract all stakeholders involved at each stage of the process; carry out in-depth analysis and assessment of needs;
- identify possible solutions;
- elaborate a project card taking into account elements such as: initial context, methods, data, measures of results, databases, division of roles, project structures (steering committee, project group/groups), schedule with nodal terms and project phases (so-called "milestones"), and implementation guidelines;
- evaluation and monitoring process, aspects related to ethics, literature on the subject;
- prepare an action plan and comprehensive evaluation.

Stage 2. implementation:

- involve the participants and start implementation:
- raise awareness and disseminate project goals; manage the implementation process.

Stage 3. financing:

- guarantee an adequate level of funding and payment mechanisms that reward integrated care.
  - Stage 4. monitoring:
- collect, view, and share data.
- Stage 5. evaluation:
- analyse data and evaluate effects;
- make the necessary adaptations and plan further actions.

# Results

The most commonly used forms of secondary prevention in the group of patients diagnosed with AR were, in descending order of frequency, mattress protectors and anti-dust-mite spray. A relatively large proportion of allergic respondents removed carpets from their rooms and bedrooms. These carpets had frequently been more than 5 years old. Nearly 20% of those diagnosed with PAR used targeted anti-dust-mite prevention measures; this proportion in the healthy controls was 13% (p < 0.001).

In the group with self-reported AR (Table II–V), the proportion of urban residents who removed carpets from their homes was higher (20%) than the proportion of rural residents (14%) who used

Table II. Selected methods of limiting the house dust mite population (stage I of the study)

Preventive measures		Allergic rhinitis	
	OR	95% CI	<i>P</i> -value
Full-floor carpeting in the house	0.99	0.92-1.07	0.79
Rugs in the house	0.88	0.82-0.94	0.0002
Upholstered furniture in the house	0.99	0.92-1.06	0.72
Upholstered furniture in the bedroom	0.97	0.91-1.04	0.44
Removal of carpets from the house	1.90	1.73-2.08	< 0.0001
Removal of carpets from the bedroom	1.96	1.78-2.15	< 0.0001
Buying a new carpet for the bedroom	1.64	1.45-1.85	< 0.0001
Anti-dust-mite spray	2.02	1.76-2.31	< 0.0001
Mattress protector	2.05	1.74-2.41	< 0.0001
Carpet age 1–5 years	NA	NA	NA
Carpet age > 5 years	1.16	1.01-1.34	0.03
Mattress age 1–5 years	0.85	0.77-0.95	0.003
Mattress age > 5 years	0.78	0.70-0.88	< 0.0001

**Table III.** Selected methods of limiting the house dust mite population (stage II of the study)

Preventive measures	Seasor	nal allergic	rhinitis	Perenn	ial allergio	rhinitis	C	ontrol gro	ир
•	OR	95% CI	<i>P</i> -value	OR	95% CI	<i>P</i> -value	OR	95% CI	<i>P</i> -value
Full-floor carpeting in the house	0.83	0.69- 1.00	0.06	1.09	0.92- 1.30	0.31	1.08	0.95- 1.22	0.22
Rugs in the house	1.07	0.91- 1.27	0.41	0.90	0.77- 1.06	0.22	1.07	0.95- 1.20	0.27
Upholstered furniture in the house	1.22	1.02- 1.47	0.03	0.89	0.76- 1.06	0.18	0.93	0.83- 1.05	0.25
Upholstered furniture in the bedroom	1.11	0.93- 1.32	0.26	0.93	0.79– 1.10	0.42	0.92	0.82- 1.04	0.17
Removal of carpets from the house	1.15	0.92- 1.42	0.23	1.59	1.30- 1.93	< 0.0001	0.67	0.57- 0.78	< 0.0001
Removal of carpets from the bedroom	1.30	1.04- 1.62	0.02	1.52	1.23- 1.86	0.0001	0.61	0.52- 0.72	< 0.0001
Buying a new carpet for the bedroom	1.17	0.88- 1.55	0.27	1.29	0.98- 1.68	0.06	0.67	0.55- 0.83	0.0002
Anti-dust-mite spray	1.25	0.87- 1.76	0.21	1.71	1.24– 2.33	0.0008	0.68	0.52- 0.88	0.004
Mattress protector	1.23	0.81- 1.83	0.31	1.25	0.83- 1.82	0.27	0.62	0.46- 0.84	0.003
Carpet age 1–5 years	NA	NA	NA	NA	NA	NA	NA	NA	NA
Carpet age > 5 years	NA	NA	NA	NA	NA	NA	NA	NA	NA
Mattress age 1–5 years	NA	NA	NA	0.72	0.57- 0.92	0.05	NA	NA	NA
Mattress age > 5 years	NA	NA	NA	NA	NA	NA	NA	NA	NA

NA – not applicable.

this preventive measure (p = 0.01). An analogously higher proportion of urban residents removed carpets from their bedrooms (19%) in comparison with the proportion of rural residents (13%) who used this preventive measure (p = 0.02). Among the respondents with higher education, those who removed carpets from their homes was 23%, which was a considerably higher figure than that

for respondents with secondary education (19%) (p = 0.0002). Mattress protectors were more likely to be used by respondents with higher education (7%) than those with lower levels of education (4–6%) (p = 0.008). Annual net income was another factor that determined significant differences between the study groups. Respondents from the group with the highest net income (> 16,000 PLN)

**Table IV.** Selected methods of limiting the house dust mite population in respondents with physician-diagnosed allergic rhinitis (positive history and skin-prick test) (stage II of the study)

Preventive	Dern	natophad	noides	Derr	natophag	oides	Dern	natophad	noides	Dern	natophag	oides
measures	pt	teronyssi neal ≥ 3	nus	pi	teronyssir heal ≥ 6 r	nus		<i>farinae</i> heal ≥ 3			farinae 1 eal ≥ 6	
	OR	95% CI	<i>P</i> -value	OR	95% CI	<i>P</i> -value	OR	95% CI	<i>P</i> -value	OR	95% CI	<i>P</i> -value
Full-floor carpeting in the house	0.99	0.85– 1.15	0.91	1.04	0.55- 1.86	0.89	1.02	0.87– 1.20	0.77	1.10	0.86– 1.40	0.44
Rugs in the house	0.89	0.78– 1.02	0.08	0.62	0.35- 1.06	0.08	0.84	0.73- 0.97	0.02	0.80	0.64– 1.00	0.05
Upholstered furniture in the house	1.03	0.90– 1.19	0.66	0.51	0.30– 0.89	0.02	1.01	0.87– 1.18	0.86	0.96	0.76– 1.21	0.71
Upholstered furniture in the bedroom	1.09	0.94– 1.25	0.26	0.64	0.37– 1.11	0.11	1.04	0.89– 1.20	0.64	1.00	0.80– 1.26	1.00
Removal of carpets from the house	1.34	1.12- 1.60	0.001	0.97	0.42- 1.95	0.93	1.33	1.11- 1.60	0.002	1.20	0.89– 1.59	0.22
Removal of carpets from the bedroom	1.43	1.19– 1.71	0.0001	1.25	0.57- 2.46	0.54	1.45	1.20– 1.75	0.0001	1.54	1.16- 2.03	0.002
Buying a new carpet for the bedroom	0.96	0.75– 1.22	0.74	0.66	0.16– 1.81	0.49	0.97	0.74– 1.24	0.79	0.98	0.65- 1.44	0.94
Anti-dust- mite spray	1.63	1.23– 2.15	0.0006	2.50	0.95- 5.46	0.04	1.33	0.97- 1.78	0.07	1.90	1.24- 2.80	0.002
Mattress protector	1.50	1.08- 2.07	0.01	2.15	0.64- 5.35	0.15	1.28	0.90– 1.80	0.16	1.50	0.88- 2.40	0.11
Carpet age 1–5 years	NA	NA	NA	NA	NA	NA	NA	NA	NA	NA	NA	NA
Carpet age > 5 years	NA	NA	NA	NA	NA	NA	NA	NA	NA	NA	NA	NA
Mattress age 1–5 years	NA	NA	NA	NA	NA	NA	NA	NA	NA	NA	NA	NA
Mattress age > 5 years	NA	NA	NA	NA	NA	NA	NA	NA	NA	NA	NA	NA

were more likely to remove carpets from their rooms (26%) in comparison to those with lower net income (15–20%) (p = 0.0005). An analogously higher proportion of respondents with the highest net income removed carpets from their bedrooms (24%) in comparison to the proportion of respondents with other (lower) net incomes who used this prevention measure (14–18%) (p = 0.001).

In the group of patients with physician-diagnosed PAR (Table V C), males constituted a higher proportion of patients who bought new carpets for their bedrooms (nearly 11%) in comparison to the proportion of women (9%) who used this allergy prevention measure (p = 0.04). Patients with higher education were decidedly more likely to remove carpets from their room (23%) than those with either elementary (8%) or secondary education (18%) (p = 0.02). Moreover, the proportion

of patients with higher education who removed carpets from their bedrooms was also significantly higher than the proportion of patients with other levels of education who used this allergy prevention measure (p = 0.01). The data presented in Table III suggest that patients with AR were more likely to remove carpets from their bedrooms (as an allergy prevention measure) than the control group. The use of anti-dust-mite spray showed a similar predilection, with this prevention measure more commonly used by patients with PAR (OR = 1.71) than by healthy controls (OR = 0.68).

Patients allergic to *Dermatophagoides pteronyssinus* (wheal diameter  $\geq 3$  mm) were more likely to remove carpets from their homes (OR = 1.34; p = 0.001) and bedrooms (OR = 1.43; p = 0.0001) and to use anti-dust-mite spray (OR = 1.63; p = 0.0006) than non-allergic individuals. Patients al-

Table V. House dust mite prevention: A – Respondents with self-reported allergic rhinitis stratified by sex, level of education, area of residence, and economic status, B – Respondents with physician-diagnosed seasonal allergic rhinitis stratified by sex, level of education, area of residence, and economic status

Preventive measures		S	Sex		Are	a of re	Area of residence	اه			Leve	ا of eα	Level of education	_			Ar	ınualı	Annual net income [euros]	ome [e	uros]	
	Fen	Female	Male	ıle l	Urban	Urban area		area	Rural area Elementary Secondary	ıtary	Second	lary	Higher	er	Other	<u>.</u>	≤ 4400		4400-1600	009	16,000	8
	2	%	% u	%	2	%	u	%	u	%	и	%	и	%	u	%	u	%	u	%	u	%
Removal of carpets from the house	424	20	424 20 409 20	20	786	20	47	14	22	13	301	18	330	23	180	19	64	15	368	20	114	26
Removal of carpets from the bedroom 398 19 376 18	398	19	376	18	730	19	44	13	20	12	268	16	312	22	174	18	59	14	334	18	104	24
Buying a new carpet for the house	258	12	258 12 229 11	11	458	12	56	6	15	6	213	13	162	11	26	10	46	11	224	13	28	13
Buying a new carpet for the bedroom 211 10 219 11	211	10	219	11	400	10	30	6	11	9	195 12	12	140 10	10	84	6	35	8	223	12	51	12
Anti-dust-mite spray	182	6	182 9 173 8	8	335	6	20	9	10	9	143	6	130	6	72	8	28	7	168	6	32	7
Mattress protector	115	5	115 5 124 6	9	226	9	13	4	11	9	82	5	104 7	7	42	4	18	4	120	9	36	∞

Dravantive measures		you	>		<	A condition of	- iden				0,00	of of	level of aducation				<	2	100	Annual not income ferring	1207116	
רופעפוונועכ וווכמסמוכס		ร้	<b>&lt;</b>		į	מסוים	Sidelle	ט			בנא	20.00	מרמוסו	_			•	וווממו	ובר	יסווער	cains	
	Fen	Female	Male	le l	Urban area		Rural area		Elementary Secondary	tary	Second	ary	Higher	<u>ا</u>	Other	<u></u>	≤ 4400		4400-	4400-1600	16,000	00
	u	%	u	%	и	%	u	%	u	%	u	%	u	%	u	%	u	%	z	%	u	%
Removal of carpets from the house	71	20	71 20 42 14	14	66	17	14	17	7	10	39	15	47	21	25	17	10	13	51	18	18	19
Removal of carpets from the bedroom 71 20 41	71	20	41	14	86	17	14	17	2	10	36	14	49	21	25	17	8	10	49	17	18	19
Buying a new carpet for the house	37	37 10 28	28	6	58	10	7	∞	1	5	30	11	19	∞	15	10	∞	10	31	11	11	11
Buying a new carpet for the bedroom	30 8		32	11	54	6	∞	10	0	0	28	11	23	10	11	7	2	4	32	11	14	14
Anti-dust-mite spray	70	9	19	9	34	9	5	9	1	5	15	9	15	7	∞	5	2	3	18	9	6	6
Mattress protector	15	15 4 14	14	5	27	5	2	2	0	0	15	9	11	5	3	2	1	-	14	5	7	7
																				ĺ		

**Table V.** Cont. **C** – Respondents with physician-diagnosed perennial allergic rhinitis stratified by sex, level of education, area of residence, and economic status, **D** – The control group stratified by sex, level of education, area of residence, and economic status

Preventive measures		Sex	×		Are	Area of residence	sidence	ره			Leve	l of ed	Level of education				An	nual n	Annual net income [euros]	me [en	ros]	
	Female	ıale	Ma	Male	Urban area	area	Rural a	area	Rural area Elementary Secondary	tary	Second	ary	Higher	j.	Other	<u>.</u>	≤ 4400		4400-1600	009	16,000	
	u	%	и	%	и	%	и	%	и	%	и	%	u	%	u	%	b u	%	u	%	u	%
Removal of carpets from the house	72	21	82	21	144	22	10	14	2	8	51	18	57	23	43	27	12 1	18 (	99	50		-
Removal of carpets from the bedroom		63 18	73	19	127	19	6	13	4	11	41	14	50	20	41	26	10 1	5	26	17	23	56
Buying a new carpet for the house	40	40 12 41	41	11	70	11	11	15	3	∞	34	12	28	11	16	10	10 1	15 ,	45	14	10	L.
Buying a new carpet for the bedroom	31	31 9	42	11	61	6	12	17	3	8	34	12	23	6	13	∞	10 15	. 5	41	13	12	14
Anti-dust-mite spray	33	33 10 21	21	5	49	7	5	7	2	9	22	8	23	6	7	4	3	2	21	9	9	_
Mattress protector	11	11 3 21	21	5	56	4	3	4	1	3	10	3	13	5	8	5	3	2	17	5	9	_

Preventive measures		Sex	X		Are	a of re	Area of residence	4.			Leve	l of ed	Level of education				An	nual n	Annual net income [euros]	ne] en	ros]	
	Female	ale	Male	_e_	Urban	area	Rural a	ırea	Urban area Rural area Elementary Secondary Higher	tary	Second	lary	High	   <u> </u>	Other	_	≤ 4400	4	4400-1600 16,000	00	16,00	0
	u	%	u	%	и	%	и	%	и	%	и	%	и	%	и	%	u 6	%	u '	%	и	%
Removal of carpets from the house	170	170 13 140	140	13	13 279 13	13	31	10	∞	∞	112	12	118	16	72	12	27 1	[0]	112 12 118 16 72 12 27 10 145 13		42	16
Removal of carpets from the bedroom 149 11 118	149	11	118	11	11 239 11 28	11	28	6	7	7	94	10	94 10 98 13	13	89	11	19	7	68 11 19 7 128 12	12 34		13
Buying a new carpet for the house	107 8	8	84	8	173	8	18	9	6	6	77	∞	29	6	38	9	20 7	7	94	6	21	8
Buying a new carpet for the bedroom 91 7 73	91	7	73	7	7 145 7 19	7	19	9	8	8	63	7	99	8	37	9	6 20 7		80 7 12	7	12	5
Anti-dust-mite spray	58 4	4	39	4 83		4 14	14	2	2	2 2 40 4	40	4	33	4	22	4	6	3	54	2	6	4
Mattress protector	41	41 3 28	28	3	3 61 3	3	8	3	3 1 1 25 3 28 4 15 2	1	25	3	28	4	15	2	8	3	3 34 3 13	3		5

lergic to *Dermatophagoides farinae* (wheal diameter  $\geq 3$  mm) were also more likely to remove carpets from their homes (OR = 1.33; p = 0.002) and bedrooms (OR = 1.45; p = 0.0001) than individuals from the control group.

Coordinated healthcare involves offering comprehensive services at any given level of healthcare (i.e. horizontal aspect) as well as across all levels of the structural hierarchy of healthcare: primary care, outpatient specialist care, hospital treatment (i.e. vertical aspect) in conjunction with the following 4 principles: accessibility, comprehensiveness, early initiation, and continuity of the diagnostic and therapeutic processes [19].

In the implementation of the above-mentioned principles of continuous improvement, cooperation, and rationality of dealing with a chronically ill allergologically patient at Warsaw Medical University, we have been preparing a proposal for general organizational standards. We postulate the possibility of using the concept of coordinated health care, e.g. through organizational standards to improve the care of patients with perennial allergic rhinitis, which could be useful for any organizations specialised in the diagnostics and treatment process of patients with chronic allergies.

Figure 2 presents a model of management in diagnostic-therapeutic-rehabilitation processes during a health service for a patient chronically ill with allergic diseases. The Deming cycle was used in the design of the model, according to the logic of which the action plan in the process system should be ensured by performing, checking, and possibly making corrections, so that the provision of the service to the patient is realized for his/her needs.

The organization of care for a patient suffering from chronic allergies, including chronic nasal disorders, should, according to the guidelines, cover the following areas: identification of the patient group, care, self-monitoring by the patient, care organization, division of tasks, quality monitoring, implementation [18]. We should start from primary health care to define the area as well as components of coordinated health care for patients suffering from chronic allergies; our proposal is outlined in Table VI. After that we should start to include the following into coordinated health care for patients suffering from chronic allergies: ambulatory specialist care and care requiring hospitalization/treatment in a hospital.

#### Discussion

AR considerably worsens the patients' quality of life because the pathomechanism of this condition involves nasal congestion. Due to its function in warming, filtering, and humidifying the inhaled air, the nose plays an important role in respiration physiology. Nasal passage occlusion, which is a key factor in AR, has several consequences, including frequent infections, sinusitis, otitis, sleep disturbances, and hypertension, all of which considerably lower the quality of life. In comparison with conditions such as hypertension or diabetes mellitus, AR lowers the quality of life much more. Nearly 40% of AR cases are associated with plant pollen allergies, whereas 1-13% of cases can be classified as PAR [2, 8]. The largest proportions of positive skin-prick test results in the Polish population were due to the following allergens: Dermatophagoides pteronyssinus (23.4%); grasses (21.3%); wormwood (16.1%); trees such as

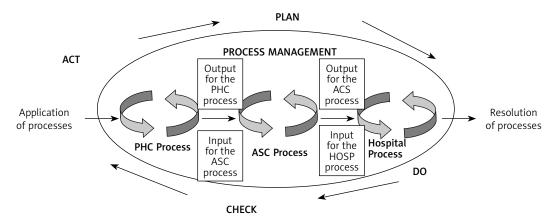


Figure 2. Model of management of diagnostic, therapeutic, and rehabilitation processes during the implementation of a health service according to the logic of the Deming cycle. Source: own study based on Lisiecka-Biełanowicz M. Quality of value relationships in the process of providing services in health care organizations. In: Ergonomia Niepełnosprawnym. In the age of nanotechnology and health care. Lewandowski J, Lecewicz-Bartoszewska J. (eds.). Monografie, ISSN 978-83-7283-212, Wyd. Lodz University of Technology, Łódź 2006; 201

PHC – primary health care, ASC – ambulatory specialist care/specialistic treatment outpatient centres, HOSP – hospital = care requiring hospitalization and treatment in a hospital.

**Table VI.** Areas and components in the framework of coordinating health care for a patient suffering from chronic allergies in Poland – our proposal

Area	Components
Determination of the target group of patients	The data management platform should contain the following information:  - Diagnosis of the person included in the treatment program in the case of a given disease.  - Classification used when recording the data in documentation.  - Where to assign the diagnosis and who should do it, who is responsible for the records, how to collect and use the data.
Care	Physicians and facilities of primary health care and outpatient specialist care apply in their practice to evidence-based clinical and diagnostic guidelines (EBM), including in the field of early detection of consequences and treatment of co-morbidities and self-control in rehabilitation. Depending on the severity of the disease and the need for regular monitoring of health, additional visits and consultations should be included.
Self-control on the part of the patient	Relationships/areas of responsibility between health care and patient care should also be defined in terms of patient mobilization for self-control.
Organization of care	Proper care of a chronically ill patient requires a comprehensive consideration of all necessary services. To do this:  - Assign responsibility for the course of care and determine the division of tasks.  - Provide care plans by category "grading".
Distribution of tasks	The roles and responsibilities must be defined and described in accordance with the following rules:  - Responsibility should be assigned in accordance with the qualifications and technologies necessary to perform the task in a professional manner.  - All aspects should include patient participation in monitoring, treatment, and rehabilitation.  - Organizational and resource-related factors should also be taken into account.  - Central (national) guidelines should be followed as to the placement of the therapeutic process.
Quality monitoring	It is necessary to set standards and indicators to monitor the quality and effectiveness of the program, as well as to monitor the situation of each of the groups: staff, institutions, and areas of health protection.

Source: adopted based on the guidelines for "Organization of patient care with chronic obstructive pulmonary disease (COPD) in Denmark" from the World Bank. World Bank database. [Online]. Quoted in 2017. Available at: http://data.worldbank.org/.

birch (14.9%), hazel, and alder (11% each); and cat (12.8%) [2]. As a result of the common pathomechanism of inflammatory reaction in the upper and lower respiratory tract, the effect of nasal mucosal inflammation on the bronchi is of social and epidemiological importance. ARIA guidelines indicate that patients with symptomatic chronic rhinitis should be diagnosed for possible bronchial asthma, and – vice versa – patients with bronchial asthma should be diagnosed for rhinitis [1, 10]. The ECAP study estimated the risk of allergic asthma developing in patients allergic to the following environmental agents: Dermatophagoides farinae (OR = 7.7), cat (OR = 7.4), and Dermatophagoidespteronyssinus (OR = 7.1) [20]. Moreover, that study showed AR to be the strongest risk factor for the development of bronchial asthma (OR = 0.9) [21].

From a health economic perspective, AR undoubtedly generates a fair amount of indirect costs (which are difficult to measure) as well as direct costs. A 2008 Swedish study indicated that 37% of the study population reported at least 1 day of absence from work due to the troublesome symptoms of AR. The mean employee productivity loss due to absence from work (absenteeism), attending work despite being unwell (presenteeism), or taking care of a child affect-

ed with AR was 5.1 days over a period of 1 year. As a result, the mean productivity decreased by nearly 22%. The cumulative yearly cost of this decrease in productivity was 653 euros per employee (absenteeism: €286; presenteeism: €242; attending to a sick child: €124). The total value of all estimated indirect costs associated with AR and common colds exceeded €2.7 billion per year; 44% of those costs were due to absenteeism, 37% were due to presenteeism, and 19% to attending to an AR-affected family member [22].

Reducing work absence by 1 day per AR patient was shown to save €528 million or 20% of all costs [16]. In 2002, the total AR-associated costs in Germany were €1543 (of which indirect costs constituted 50%) [22]. According to studies conducted in the period 1999-2000, the proportion of indirect costs increased from 7% to 25% [16, 23]. Vandenplas et al., who evaluated AR patients in the period 2000-2007, observed that 79.2% of patients develop symptoms preventing a satisfying professional life, although the extent of difficulties posed by AR was not clearly defined [23]. A 2003 study by Hellgren et al. demonstrated that AR-associated indirect costs in the United States range from 0.1 to 9.7 billion USD, with mean indirect costs of 593 USD per AR-affected employee. For comparison, indirect costs of asthma are 85 USD (data for the year 2003) [22]. There are no available reports presenting the indirect costs of AR in Poland. This situation warrants a discussion on developing a standardized tool for reporting the effects of AR.

Contrary to the previous hypothesis calling for reduced allergen exposure, the currently discussed model of allergy prevention leans towards creating tolerance to the allergen [24, 25]. Primary prevention is intended to prevent the development of diseases, secondary prevention aims to limit disease progression, and tertiary prevention involves reducing disease-associated symptoms. Relevant literature contains no definitive, strong scientific evidence supporting the effectiveness of preventive measures in house-dust-mite allergies [1, 10]. One exception is the population of patients whose medical history is positive for a genetic factor and concomitant bronchial asthma. The use of chemicals to neutralize house dust mites is not recommended due to the non-specific reaction of the body to some of the ingredients of these chemicals. The experts who composed the international ARIA report recommend introducing integrated environmental control systems. In 2006, the Global Initiative for Chronic Obstructive Lung Disease (GOLD) together with the World Health Organization (WHO) established the Global Alliance Against Chronic Respiratory Diseases (GARD) in order to improve the health status in populations affected by chronic diseases. The GARD strategy involves mainly implementing preventive measures at the local and global scale, while taking into account similarities between chronic conditions [26]. The GARD strategy is implemented in stages (stage 1 - a needs analysis, determining the goal and plan of action; stage 2 - creating and adopting healthcare policies; and stage 3 - longterm implementation). This strategy provides opportunities for evaluation at each stage until the predetermined goals are met [23, 24, 26, 27]. An integral part of the GARD program is the Polish National Health Program ("Assessing, elaborating, and raising awareness of risk factors for allergies and asthma, with a particular emphasis on airborne allergens") conducted by Raciborski et al. [28], which addresses the needs of patients with chronic respiratory diseases.

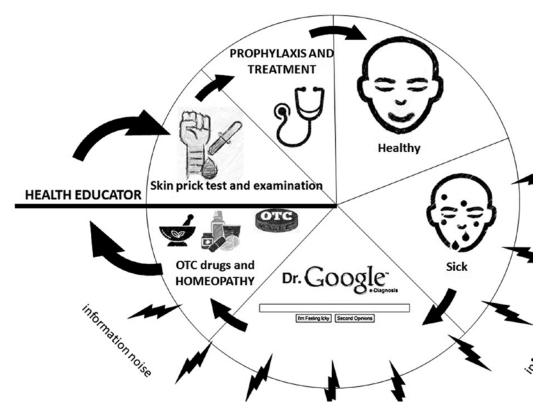
Efficient and effective management of the diagnostics and treatment of patients with chronic allergies may be achieved through coordinated healthcare ideas or conception. "(...) Coordinated healthcare conception involves a network of mutually cooperating healthcare providers (outpatient clinics, hospitals), with the access to these networks managed by treatment coordinators. These coordinators allocate funds, thus management of the diagnostic stream.

ing the financial aspect of medical services and arrange patients' access to those services. Moreover, coordinators regulate patients' healthcare, ensure treatment continuity, and oversee the quality of the treatment process. Coordinators, who are physicians, are to monitor the scheduling accuracy and high quality of medical services at each stage of treatment. The fundamental difference in the goals of this novel, coordinated healthcare involves a shift in emphasis from maximizing the number of provided services to maximizing their effectiveness, by adopting a process-oriented approach. The entire system involves an input in the form of patient needs and an *output* in the form of patient welfare and satisfaction. Between the starting point and the end of this system lies a "chain" of interconnected processes and sub-processes, involving various entities, such as pharmaceutical companies, hospitals, pharmacies, medical equipment suppliers (...)" [29].

Chronically ill patients (including allergy patients) undergo diagnostic and therapeutic processes, which are divided into sub-processes, all of which are part of the Polish National Healthcare Program (NPZ). "The goal of the NPZ for the period 2016–2020 is prolonging a healthy lifespan, improving public health and the associated quality of life, and reducing the impact of social inequalities on health" [30].

Coordinated healthcare requires the establishment of a specific treatment pathway for chronic allergy patients. Irrespective of whether the patient requires primary care, specialist care, or temporary hospital treatment (or would later require rehabilitation and a stay at a sanatorium intended for the treatment of chronic conditions, including chronic respiratory allergy), he or she is also going to receive support from a specially appointed health educator (HE) throughout the entire process of diagnosis and treatment.

The role of the HE would involve maintaining the desired relations with the patient, including the type of communication and organization of care to ensure that the chronically allergic patients are provided with all the services ordered by their physician at the scheduled time at the given stage of treatment and that these services meet suitably high standards (Figure 3). The treatment process under coordinated healthcare should be effectively monitored and supervised, which would positively affect the course of comprehensive patient treatment as well as its long-term outcomes. The role of an HE comprises an integral part of integrated healthcare in this era of globalization and digitalization. One very dangerous measure undertaken by the patients themselves is the socalled self-treatment, by using over-the-counter (OTC) medications [31], homeopathy [32], and ob-



**Figure 3.** A wheel illustrating the suggested solutions that enhance the effectiveness of actions undertaken for the benefit of patients with allergies. Source: own

taining medical information from unreliable Internet sources [33].

In conclusion, the proportion of patients diagnosed with a dust-mite allergy who undertook preventive measures against perennial allergic rhinitis was relatively low. Improving the fate of the Polish patient within the healthcare system requires an urgent implementation of actions, mainly educational in nature, addressed to patients across all levels of education, qualifications, and areas of residence. The quality of the relationship between healthcare professionals and patients with chronic allergies depends on compromises and experiential exchange, which helps build, maintain, and constantly strengthen relations with these patients, at the same time enabling them to share the responsibility for their health and wellbeing. This way of shaping the relationship between healthcare professionals and chronic allergy patients may shift the character of future healthcare services towards prevention, with the patients eager to play an active part in the process.

### Acknowledgments

The authors would like to thank the TEAM Epidemiology of Allergic Diseases in Poland project:

Artur Walkiewicz, Piotr Samel-Kowalik, Justyna Marszałkowsa, Nina Jakubik, Witold Stelmach, and Jacek Borowicz for their help.

## **Conflict of interest**

The authors declare no conflict of interest.

#### References

- 1. Brożek JL, Bousquet J, Agache I, et al. Allergic Rhinitis and its Impact on Asthma (ARIA) guidelines-2016 revision. J Allergy Clin Immunol 2017; 140: 950-8.
- Samoliński B, Sybilski AJ, Raciborski F, et al. Prevalence of rhinitis in Polish population according to the ECAP (Epidemiology of Allergic Disorders in Poland) study. Otolaryngol Pol 2009; 63: 324-30.
- 3. Dulny G, Sybilski A, Zalewska M, et al. The effect of preventive immunization on the incidence of allergic conditions. Iran J Allergy Asthma Immunol 2015; 14: 402-12.
- 4. Sybilski A, Zalewska M, Furmańczyk K, Lipiec A, Krzych-Fałta E, Samoliński B. The prevalence of sensitization to inhalant allergens in children with atopic dermatitis. Allergy Asthma Proc 2015; 36: e81-5.
- Sybilski AJ, Raciborski F, Lipiec A, et al. Atopic dermatitis is a serious health problem in Poland. Epidemiology studies based on the ECAP study. Adv Dermatol Allergol 2015: 32: 1-10.
- Sybilski AJ, Lusawa A, Lipiec A, et al. The effects of disease awareness on lifestyle changes and the use of preventive measures in asthma patients. Allergy Asthma Proc 2015; 36: e14-22.

- Sybilski AJ, Raciborski F, Lipiec A, et al. Epidemiology of atopic dermatitis in Poland according to the Epidemiology of Allergic Disorders in Poland (ECAP) study. J Dermatol 2015; 42: 140-7.
- 8. Samolinski B, Fronczak A, Kuna P, et al. Prevention and control of childhood asthma and allergy in the EU from the public health point of view: Polish Presidency of the European Union. Allergy 2012; 67: 726-31.
- Samoliński B, Arcimowicz M. Polskie Standardy Leczenia Nieżytów Nosa (PoSLeNN). Stanowisko Panelu Ekspertów Polskiego Towarzystwa Alergologicznego. Wyd. Medycyna Praktyczna, Kraków 2013; 28-54.
- Bousquet J, Schünemann HJ, Samolinski B, et al. Allergic Rhinitis and its Impact on Asthma (ARIA): achievements in 10 years and future needs. J Allergy Clin Immunol 2012; 130: 1049-62.
- 11. http://ptkoz.org (internet access 20.05.2019)
- 12. European Community Respiratory Health Survey: Variations in the prevalence of respiratory symptoms, self-reported asthma, and use of asthma madication in the European Community Respiratory Health Survey. Eur Respir J 1996; 9: 687-95.
- 13. The International Study of Asthma and Allergies in Childhood (ISAAC) Steering Committee: Worldwide variation in prevalence of symptoms of asthma, allergic rhinoconjunctivitis, and atopic eczema. Lancet 1998; 351: 1225-32.
- 14. Różalska A, Czech M. Coordinated care in oncology. Problemy Zarządzania 2017; 15/3: 146-58.
- 15. Saltman RG, Rico A, Boerma W. Primary Care in the Driver's Seat? Organizational Reform in European primary care. Series EOoHSaP. Open University Press 2006.
- Agency of Healthcare Research and Strategy. Closing the quality gap, critical analyses of the quality improvements strategies. 2007.
- 17. https://akademia.nfz.gov.pl/wp-content/up-loads/2017/10/strategia\_final.pdf (internet access 20.05.2019).
- 18. World Bank. World Bank database. [Online]. Quoted in 2017. Available at: http://data.worldbank.org/ (internet access 20.05.2019).
- Lubecki M. The Polish model of rehabilitation accepted and recommended by WHO. Hygeia Public Health 2011; 46: 506-15.
- 20. Komorowski J, Samoliński B, Rabczenko D, et al. The estimation of conformability between the questionnaire diagnosis of asthma and the diagnosis based on clinical examination. ECAP study (Epidemiology of allergic diseases in Poland). XXVIII Congress of the European Academy of Allergy and Clinical Immunology; Warsaw, 6-10.06.2009.
- Leynaert B, Neukirch C, Kony S, et al. Association between asthma and rhinitis according to atopic sensitization in a population based study. J Allergy Clin Immunol 2004; 1: 86-93.
- 22. Hellgren J, Cervin A, Nordling S,Bergman A, Cardell LO. Allergic rhinitis and the common cold high cost to socjety. Allergy 2010; 65: 776-83.
- Vandenplas O, D'Alpaos V, Van Brussel P. Rhinitis and its impact on work. Curr Opin Allergy Clin Immunol 2008; 8: 145-9.
- 24. Krzych-Fałta E, Furmańczyk K, Lisiecka-Biełanowicz M, et al. The effect of selected risk factors, including the mode of delivery, on the development of allergic rhinitis and bronchial asthma. Adv Dermatol Allergol 2018; 35: 267-73.

- 25. Biagi M, Minoretti P, Bertona M, Emanuele E. Effects of a nutraceutical combination of fermented red rice, liposomal berberine, and curcumin on lipid and inflammatory parameters in patients with mild-to-moderate hypercholesterolemia: an 8-week, open-label, single-arm pilot study. Arch Med Sci Atheroscler Dis 2018; 3: e137-41.
- Bousquet J, Dahl R, Khaltaev N. Światowy Sojusz Przeciwko Przewlekłym Chorobom Układu Oddechowego. Pneumonol Alergol Pol 2008; 76: 160-916.
- 27. Khaltaev N. GARD, a new way to battle with chronic respiratory diseases, from disease oriented programmes to global partnership. J Thorac Dis 2017; 9: 4676-89.
- 28. Raciborski F, Samoliński B, Krzych-Fałta E, et al. The nationwide program of allergic disease prevention as an implementation of GARD guidelines in Poland. Thorac Dis 2018; 10: 5595-604.
- 29. Lisiecka K, Czyż-Gwiazda E, Lisiecka-Biełanowicz M. Projakościowe zarządzanie w organizacjach ochrony zdrowia: diagnoza i kierunki doskonalenia. Wydawnictwo Uniwersytetu Ekonomicznego, Katowice 2017; 39-41.
- 30. Dz. U. z dnia 16 września 2016 r. Poz. 1492 Rozporządzenie Rady Ministrów z dnia 4 sierpnia 2016 r. w sprawie Narodowego Programu Zdrowia na lata 2016–2020.
- 31. Krzych-Fałta E, Furmańczyk K, Wojas O, et al. The frequency of use of OTC drugs by subjects with diagnosed allergic rhinitis in the light of the ECAP (Epidemiology of Allergic Diseases in Poland) project. Pol J Allergol 2018; 5: 168-74.
- 32. Kłak A, Raciborski F, Krzych-Fałta E, et al. Persons with allergy symptoms use alternative medicine more often. Pneumonol Alergol Pol 2016; 84: 251-7.
- 33. Kłak A, Raciborski F, Samoliński B. Searching online for health-related information by people suffering from respiratory allergy and asthma: the results of a survey study. Adv Respir Med 2017; 85: 87-96.